

Test Report

RAYZON SOLAR PRIVATE LIMITED

REPORT NUMBER: 4790927511.4.1-OTHER-S1

PROJECT NUMBER: 4790927511.4.1

Select the applicable test locations:

□ LOCATION 1:

UL India Private Limited,
Laboratory building, Kalyani Platina
Campus, Sy.no.129/4, EPIP Zone,
Phase II, Whitefield,

Bangalore – 560 066

P:91-80-41384400

\square LOCATION 2:

UL India Private Limited,
Oak building, Kalyani Platina
Campus, Sy.No.129/4,
EPIP Zone, Phase II, Whitefield,
Bangalore, Karnataka – 560 066

\square LOCATION 3:

UL India Private Limited, 30/A, I Stage, Vishveshwarya Industrial Estate, Doddanekkundi Industrial Area, Bangalore - 560048

\square Other:

(#Refer Page no. for Test lab location)

Form-ULID-003263 (DCS:12-LO-F0852) Issue: 19.0

Page **1** of **15**



TEST DISCIPLINE: ELECTRONICS PRODUCT GROUP: SOLAR PANEL

General details

Customer / Applicant	Rayzon Solar Private Limited Block no 94/1/1F,94/1/3,102/1,103,104,105,109,110,118,119,120 Kim Mandvi Road, Nr. Hariya Talav B/H Aron Pipe, Karanj, Surat, Gujarat- 394110, INDIA.			
Manufacturer	Rayzon Solar Private Limited Block no 94/1/1F,94/1/3,102/1,103,104,105,109,110,118,119,120 Kim Mandvi Road, Nr. Hariya Talav B/H Aron Pipe, Karanj, Surat, Gujarat- 394110, INDIA.			
Program	OTHER			
Item Under Test	Photovoltaic Module			
Model	RSB545WC			
Number of Samples	01			
UL. Sample Identification	Refer Summary of Test results for multiple samples			
Manufacturer Serial Number (if any)	RSBL1M0060723159318			
Condition of IUT on receipt	Good			
Date of Receipt	15 July 2023			
Applicable Standard	CEC-300-2018-009-CMF, Guidelines for California's Solar Electric Incentive Programs IEC 61215, Crystalline silicon terrestrial photovoltaic (PV) modules – Design qualification and type approval, Edition 2, Issue Date 04/27/2005			
Date of Testing (Start date)	1 February 2024 End Date 19 February 2024			
UL general ambient	Temperature in °C (23 ±5)°C			
Condition Date of Issue	Relative humidity in % <70 %			
	21 March 2024			
Test In-charge	Mohan A			

Form-ULID-003263 (DCS:12-LO-F0852) Issue: 19.0



Kantha Raju H S	Moumita Debnath
Senior Project Engineer	Engineering Leader
Reviewed by	Authorized signatory

Disclaime

The issuance of this report in no way implies Listing, Classification or Recognition by UL and does not authorize the use of UL Listing, Classification or Recognition Marks or any other reference to UL on the product or system. UL authorizes the above-named company to reproduce this Report provided it is reproduced in its entirety. UL's name or marks cannot be used in any packaging, advertising, promotion or marketing relating to the data in this Report, without UL's prior written permission. The results of testing in this report apply only to the sample product/item, which was tested. UL Lab has not participated in the sample. Other similar sample will not necessarily produce the same results due to production tolerance and measurement uncertainties. The laboratory is not responsible when the information is supplied by the customer and can affect the validity of results. The applicable standard ambient condition supersedes the lab general ambient conditions and are recorded in datasheets available in the lab. Decision rule for statement(s) of conformity is based on IEC Guide 115:2023, Clause 4.3.3 Simple Acceptance. Measurement uncertainty is not applied when providing statements of conformity in accordance with IEC Guide 115: 2023, Clause 4.3.3.

Form-ULID-003263 (DCS:12-LO-F0852) Issue: 19.0



General Remarks (If any)

UL Company did not select the sample(s), determine whether the sample(s) was representative of production samples, witness the production of the test sample(s), nor were we provided with information relative to the formulation or identification of component materials used in the test sample(s). The test results apply only to the actual samples tested.

The issuance of this report in no way implies Listing, Classification or Recognition by UL and does not authorize the use of UL Listing, Classification or Recognition Marks or any other reference to UL on the product or system. UL Company authorizes the above-named company to reproduce this Report provided it is reproduced in its entirety. UL's name or marks cannot be used in any packaging, advertising, promotion or marketing relating to the data in this Report, without UL's prior written permission.

UL Company its employees, and its agents shall not be responsible to anyone for the use or non-use of the information contained in this Report, and shall not incur any obligation or liability for damages, including consequential damages, arising out of or in connection with the use of, or inability to use, the information contained in this Report.

UL Company has not established a factory Follow-Up Service Program to determine the conformance of subsequently produced products, nor has any provision been made to apply any registered mark of UL to such product(s).

UL Company's services are provided independently of UL's Conformity Assessment services such as preliminary product investigations, product certification, or field evaluation services. UL Company does not provide specific product design solutions, including prescriptive revisions to existing or prospective product designs.

UL Company does not guarantee, warranty or provide an assurance (express or implied) that a positive test result, compliance report, or issuance of a UL certification mark will result from the testing performed or the information contained in this Report.

"UL Company" means a UL Contracting Party or an entity controlled by, controlling, or under common control with a UL Contracting Party. "Control" means the possession, directly or indirectly, of the power to direct or cause the direction of the management and policies of an entity, whether through ownership of more than 50% of the interests in such entity, by contract, or otherwise. The UL Company identified or referred to in a quotation or project confirmation or service agreement shall be referred to as "UL Contracting Party"...

This report for enterprise internally research use only, do not applicable to use as the society proven purpose.

This report shall not be reproduced except in full, without the written approval of UL company.

If you have any objection to this report, please raise it within 15 days from the date of receipt of the report. If there is no objection more than 15 days after the acceptance of the report, the report shall be deemed to have been fully accepted.

Form-ULID-003263 (DCS:12-LO-F0852) Issue: 19.0



Summary of Test Results

This report is prepared only for the additional performance testing (beyond UL 1703 or UL 61730-1 and UL 61730-2 PV module safety standards) required by the CEC guideline CEC-300-2018-009-CMF – Titled "GUIDELINES FOR CALIFORNIA'S SOLAR ELECTRIC INCENTIVE PROGRAMS, (SENATE BILL 1), SEVENTH EDITION" dated December 2018. This report does not include an evaluation of the provided samples' compliance to UL 1703, UL 61730-1 or UL 61730-2.

Samples of the photovoltaic module type "RSB545WC" was submitted by the manufacturer for examination and test.

Based on CEC (California Energy Commission) Guidelines for California's Solar Incentive Programs, seventh Edition, December 2018 requirements a reduced IEC 61215 test program was conducted on the above samples. Test results relate only to the items tested.

Description of Item under Test (IUT)

1.1. Sample selection procedure

All the sample were selected and provided by client, UL LLC did not select the sample[s], determine whether the sample[s] was representative of production samples, witness the production of the test sample[s], nor were we provided with information relative to the formulation or identification of component materials used in the test sample[s].

The following procedure must be followed to select representative models for additional testing. It is based on the procedure from Appendix B of the document CEC-300-2018-009-CMF – Titled "GUIDELINES FOR CALIFORNIA'S SOLAR ELECTRIC INCENTIVE PROGRAMS, (SENATE BILL 1), SEVENTH EDITION" dated December 2018.

Form-ULID-003263 (DCS:12-LO-F0852) Issue: 19.0



1.1.1. Grouping of Modules for Testing:

For testing and reporting of performance values, families of similar modules may be grouped together to reduce the required number of tests. Module similarity for grouping of modules for testing shall be determined by the ISO/IEC 17025 accredited laboratory performing the additional testing as required on pages B-1 and B-2 of CEC-300-2018-009-CMF. IEC TS 62915, Photovoltaic (PV) Modules – Type approval, design and safety qualification – Retesting shall be used for guidance.

NRTL certification to UL 1703 or UL 61730-1 and UL 61730-2 of the PV models tested in this report was conducted by:

[X] UL Solutions, under file: E529329

[] Other NRTL, as stated by the PV module manufacturer

Verification of module components is the responsibility of the NRTL that has certified the model to UL 1703 or UL 61730-1 and UL 61730-2.

The module manufacturer has identified the construction of each Main group selected for testing by entering component details in the table below. Component-level verification and factory surveillance is the responsibility of the accredited NRTL that certifies the PV model(s) to UL 1703 or UL 61730-1 and UL 61730-2. (If only one construction is used then there is only one Main group):

One samples of the photovoltaic module type "RSB545WC" was submitted by the manufacturer for examination and test.

Main Group	1
Construction item.	RSB545WC
Highest power model in	
group	RSB560WC
Module size	2278 X 1133 x 40 mm
	Front side (on top of the cells): Alishan Green Energy Private Limited,
	R/C(QIHE2. E522747)
	Type: Alishan Front EVA
Encapsulant	Thickness: 0.60 mm
Епсарзиані	Rear side (on bottom of the cells): Manufactured by: Alishan Green Energy
	Private Limited, R/C(QIHE2. E522747)
	Type: Alishan FC
	Thickness: 0.60 mm
Substrate	Manufactured by: Jolywood (Suzhou) Sunwatt Co., ltd.

Form-ULID-003263 (DCS:12-LO-F0852) Issue: 19.0



	Type: FFC-JW30(plus), FFC/PET/FFC, overall thickness - 0.315mm, Color:
	Transparent
	Manufactured by: Flat (Hong Kong) Co Limited (FLAT), Type: AR Coated, Low
Superstrate	iron, Tempered glass,
	Thickness: 3.2mm,
Cells	Manufactured by: Solar Space Technology (Laos) Sole Co.,Ltd (Solar Space), Type: M10 P-Type Bifacial Mono PERC solar cell, dimension: 182 (±0.5) X 91 (±0.5) mm
Number of cells	144
Number of strings	3
	Interconnect wires - Solder plated copper wires used for cell-to-cell
	connections, 10 bus wires in parallel, each wire 0.32 mm diameter minimum.
Tabbing	Solder composition 60Sn40Pb.
Tabbing	End ribbons - Solder plated copper ribbons used for connections between interconnect ribbons and junction box. 6 mm wide, 0.35 mm min. thick. (Middle) and 4 mm wide, 0.30 mm. thick (Top and Bottom) Solder composition 60Sn40Pb.
	Junction Box: Manufactured by: Manufactured by Genx PV India Private
	Limited
	Type: GXSB-01 rated 1500 Vdc, 25 A max Potted with RTV "5299W-S" manufactured by SHANGHAI HUITIAN NEW
Junction box	MATERIAL CO LTD.
	Cabel: APAR Industries Limited, type PV Wire, 12 AWG, rated sunlight resistant, 90°C wet or dry, 2000 V. Outer diameter – 6.4 mm Connector: Genx PV India Private Limited, Type: GXC-01, IP68 rated 1500 Vdc, 30 A max. with 12 AWG cable Bypass diode: Manufactured by Genx PV India Private Limited, type "MK5045".

Form-ULID-003263 (DCS:12-LO-F0852) Issue: 19.0



The ratings of each model within the identified Main group shall be entered into the following table(s).

Main Group No. [1]						
	Front Side Ratings Provided By The Manufacturer					
Model	Open Circuit Voltage at STC, (V dc)	Rated Voltage at STC, (V dc)	Max System Voltage, (V dc)	Rated Current at STC, (A dc)	Short Circuit Current at STC, A dc)	Rated Max Power at STC, (Watts)
RSB560WC	50.34	42.42	1500	13.21	13.77	560
RSB555WC	50.2	42.28	1500	13.13	13.71	555
RSB550WC	50.06	42.14	1500	13.06	13.65	550
RSB545WC	49.91	42.01	1500	12.98	13.59	545
RSB540WC	49.78	41.86	1500	12.91	13.53	540
RSB535WC	49.64	41.72	1500	12.83	13.47	535
RSB530WC	49.5	41.58	1500	12.76	13.41	530
RSB525WC	49.36	41.44	1500	12.68	13.35	525

Note: Tolerance for Isc, Voc is ±5%, and Pmax is -0%/+3%\

- 1. For each Main group, the following tests (Test Lot 1) shall be performed on a model number (Model 2) that has an STC power rating that is within 95 percent (rounded to the nearest watt) of the highest STC power rating in the group (Model 1):
 - a. Nominal operating cell temperature (NOCT) determination
 - b. Temperature coefficient of short-circuit current
 - c. Temperature coefficient of open-circuit voltage
 - d. Temperature coefficient of maximum power

Test Lot 1		
	Rated Maximum	
Model 1	Power at STC,	Main Group Number
	(Watts)	
RSB545WC	545	1

Each Main group shall be split into subgroups according to the following criteria.

Form-ULID-003263 (DCS:12-LO-F0852) Issue: 19.0



2. To determine the model with lowest STC Maximum Power which can be included in the first subgroup of the Main group, following criteria apply:

$$\frac{\text{STC Maximum Power rating (Model 2)}}{\text{STC Maximum Power rating (Model 3)}} \le 0.9$$

All of the models with Maximum Power ratings falling between Model 1 and Model 3 constitute the first subgroup.

Note: No further subgroup identified.

Enter those models in the table. (Create additional tables as needed).

Main Group:		1
Subgroup:		1
	Rated Maximum	Identify Sample to be
Model	Power at STC,	used for testing
	(Watts)	(Model 2)
RSB525WC	525	
RSB530WC	530	
RSB535WC	535	
RSB540WC	540	545
RSB545WC	RSB545WC 545	
RSB550WC	550	
RSB555WC	555	
RSB560WC	560	

Each test model identified within each subgroup shall be selected for Test Lot 2.

Copy the models identified for testing into the following table.

Test Lot 2			
Model	Rated Maximum Power at STC, (Watts)	Main Group	Subgroup
RSB545WC	545	1	1

Each model identified for testing shall be subjected to the following tests (Test Lot 2):

(10.6) Performance at Standard Test Conditions (STC)

(10.6) Performance at Standard Test Conditions (NOCT)

(10.7) Performance at Low Irradiance

Form-ULID-003263 (DCS:12-LO-F0852) Issue: 19.0



Test Results:

2.1. Maximum Power Determination (IEC 61215 Clause 10.2)

Test date [yyyy-mm-dd]: 2024-02-01

Model no.	Voc (V)	Vmp (V)	Isc (Amps)	Imp (Amps)	Pmp (W)
RSB545WC	49.89	42.05	13.64	13.01	547.11

2.2. Measurement of Temperature Coefficients (IEC 61215 Clause 10.4)

Test date [yyyy-mm-dd]: 2024-02-02

Model tested / (S/N)	RSB545WC/
	(RSBL1M0060723159318)
Short circuit current (αs) (%/°C)	0.0213
Maximum Power Current (αm) (%/°C)	-0.0033
Open circuit voltage (βo) (%/°C)	-0.2241
Maximum Power Voltage (βm) (%/°C)	-0.2953
Peak (max.) power (δ) (%/°C)	-0.2981

2.3. Measurement of Nominal Operating Cell Temperature (NOCT) (IEC 61215 Clause 10.5)

Test date [yyyy-mm-dd]: 2024-02-03 to 2024-02-10

Model tested/ (S/N)	RSB545WC (RSBL1M0060723159318)
Nominal operating cell temperature (NOCT)	45.61°C

Form-ULID-003263 (DCS:12-LO-F0852) Issue: 19.0



2.4. Performance at Standard Test Conditions (STC) (IEC 61215 Clause 10.6)

Test date [yyyy-mm-dd]: 2024-02-19

TABLE: Performance at STC					
Model no.					
RSB545WC	49.83	42.23	13.57	12.90	544.64

2.5. Performance at Nominal Operating Cell Temperature (NOCT) (IEC 61215 Clause 10.6)

Test date [yyyy-mm-dd]: 2024-02-19

TABLE: Performance at NOCT							
Model no.	Voc (V)	Vmp (V)	Isc (A)	Imp (A)	Pmp (W)		
RSB545WC	46.73	39.03	10.94	10.41	406.42		

2.6. Performance at Low Irradiance (IEC 61215 Clause 10.7)

Test date [yyyy-mm-dd]: 2024-02-19

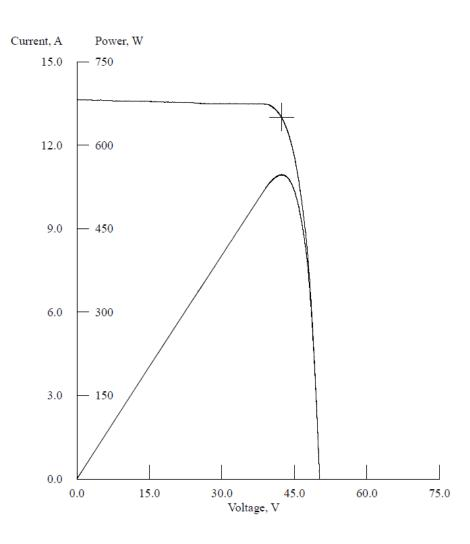
TABLE: Performance at Low Irradiance							
Model no.	Voc (V)	Vmp (V)	Isc (A)	Imp (A)	Pmp (W)		
RSB545WC	46.81	41.86	2.72	2.59	108.21		

Form-ULID-003263 (DCS:12-LO-F0852) Issue: 19.0



Appendix

PIV Graphs:





5600

Title: RAYZON SOLAR_4790927511 Comment: NITIAL PIV Operator: Admin

ID: 6271662 (RSBL1M0060723159318)

Module Type: Module Type1 10:02:17 01-02-2024 Measured Temperature = 25.3°C Corrected Temperature = 25.0°C Irr Meas = 100.0mW/cm²

Irr Corr = 100.0mW/cm² 49.89V Voc =Isc = 13.64A Pmax = 547.11W Vpm = 42.05V Ipm =13.01A FF = 0.80 Eff,m =21.21% Eff,c =23.22%

Load Voltage: 5.400 V IV Points: 3752

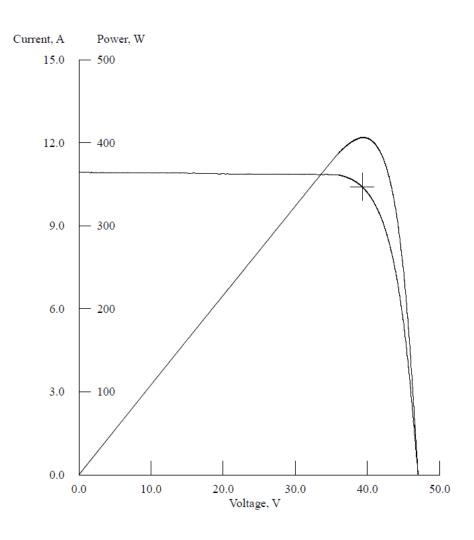
0.24 Ohm

156.24 Ohm

Rs =

Rsh =





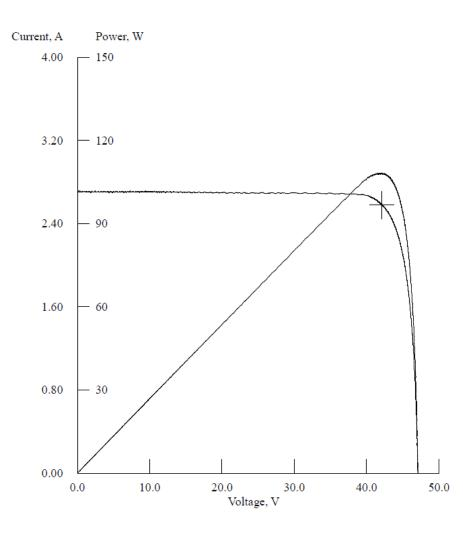


5600

Title: RAYZON SOLAR_4790927511 Comment: PIV@NOCT Operator: Admin ID: 6271662 Module Type: Module Type 1 11:28:45 19-02-2024 Measured Temperature = 46.7°C Irr Meas = 80.0mW/cm^2 Irr Corr = 80.0mW/cm² 46.73V Voc = 10.94A Isc = Pmax = 406.42W 39.03V Vpm = Ipm = 10.41A FF = 0.79 Eff,m =19.69% 21.56% Eff,c =0.33 Ohm Rs =Rsh = 244.63 Ohm

Load Voltage: 4.500 V IV Points: 3777







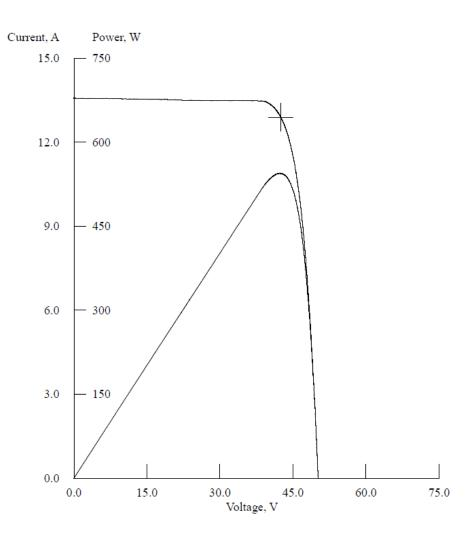
5600

Title: RAYZON SOLAR_4790927511
Comment: PIV@LOW IRR
Operator: Admin
ID: 6271662
Module Type: ModuleType1
12:22:31 19-02-2024
Measured Temperature = 24.3°C
Corrected Temperature = 25.0°C
Irr Meas = 20.0mW/cm²
Irr Corr = 20.0mW/cm²
Voc = 46.81V
Isc = 2.72A
PROMY = 108.21W

Pmax = 108.21W Vpm = 41.86V Ipm =2.59A FF = 0.85 Eff,m= 20.97% Eff,c =22.96% Rs = 0.41 Ohm 391.61 Ohm Rsh =

Load Voltage: 2.100 V IV Points: 3598







5600

Title: RAYZON SOLAR_4790927511 Comment: PIV@STC Operator: Admin ID: 6271662 Module Type: Module Type 1 12:20:40 19-02-2024 Measured Temperature = 24.5°C Corrected Temperature = 25.0°C Irr Meas = 100.0mW/cm² Irr Corr = 100.0mW/cm² Voc = 49.83V Isc = 13.57A Pmax = 544.64W Vpm = 42.23V 12.90A Ipm = FF = 0.81 Eff,m= 21.11%

Load Voltage: 5.300 V IV Points: 3673

Eff,c = Rs =

Rsh =

23.12%

0.25 Ohm

542.22 Ohm

*****End of Report*****

Form-ULID-003263 (DCS:12-LO-F0852) Issue: 19.0